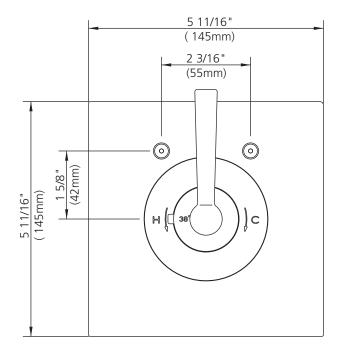
DATE: 3 SEP 2014 No: A66F326

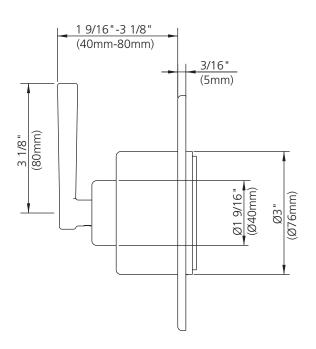
COPYRIGHT @ LBIP LTD 2012. ALL RIGHTS RESERVED.

DIMENSIONAL DATA SHEET

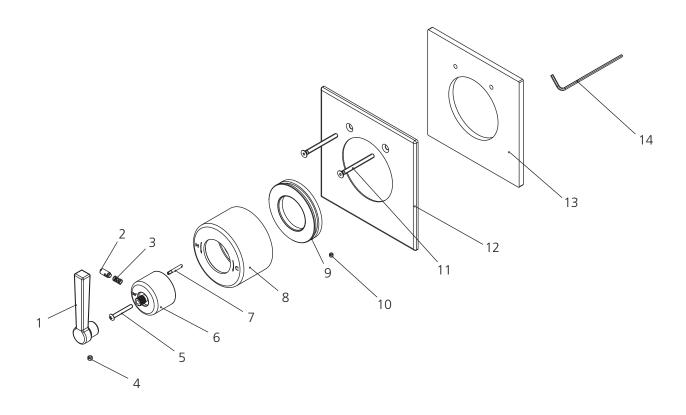
M2-4401

FLEETWOOD SINGLE LEVER THERMOSTATIC TRIM ONLY, TO SUIT M1-4200 ROUGH





DIMENSIONS IN INCHES & MILLIMETRES



1	Handle (029686)	7	Pin (003147)	13	Spacer (013119)
1	Harrule (023000)	/	FIII (003 147)	13	Spacer (013113)
2	Button (036272)	8	Canopy (018959-52)	14	Allen key (031220)
3	Spring (005157)	9	Adjusting ring (104295)		
4	Screw (292598)	10	Set screw (065086)		
5	Screw (008994)	11	Screw (008186)		
6	Adaptor (067960-50)	12	Front panel (006227)		

Standards

IAPMO/cUPC Listed Meets A112.18.1

Please note:

Final achievable flow rate is dependent on the outlets fitted, see relevant outlets (spouts, roses, sprays) for fully assembled product flow rate.